Report on results and details of Students Satisfaction Survey (SSS):2020-21

EMEA College of Arts and Science, conducted the Students Satisfaction Survey (SSS) by using google survey form. 501 students were participated in the survey. This survey includes majorly the questionnaire recommended by NAAC. Apart from Teaching-Learning and Evaluation aspects, the survey has included the institution infrastructural and welfare aspects too. The organisation of survey, guidelines, questionnaire and the results are provided as follows.

Student Satisfaction Survey Key Indicator - 2.7.1

Under Criterion II of Teaching - Learning and Evaluation (Includes the questionnaire suggested by National Assessment and Accreditation Council (NAAC))

Guidelines for Students:

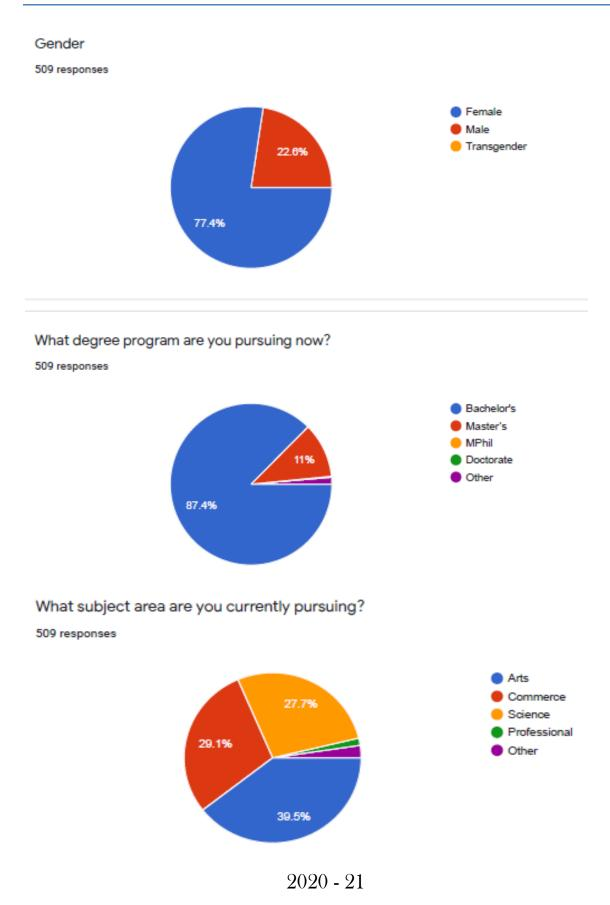
This survey is being conducted by EMEA College of Arts and Science and its motto is to upgrade the quality in higher education. A student will have to respond to all the questions given in the following format with her/his sincere effort and thought. Her/his identity will not be revealed.

Instructions to fill the questionnaire

- All questions should be compulsorily attempted.
- Each question has five responses, choose the most appropriate one.

The responses given by the students for the questionnaire provided to the students are given below.

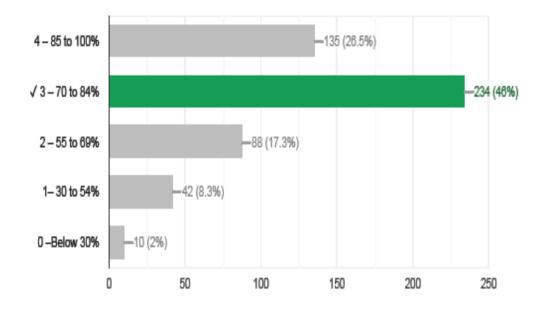
Students' Satisfaction Survey 2020 – 21



Questions and Responses

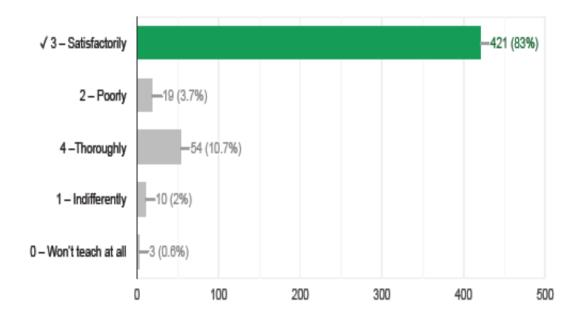
1. How much of the syllabus was covered in the class?





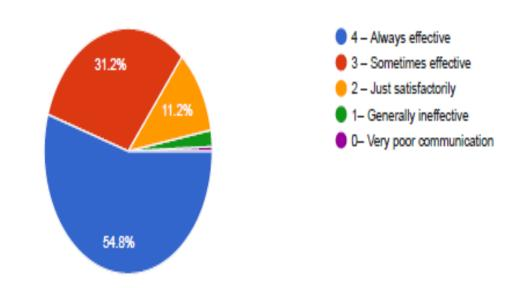
2. How well did the teachers prepare for the classes?

421 / 507 correct responses

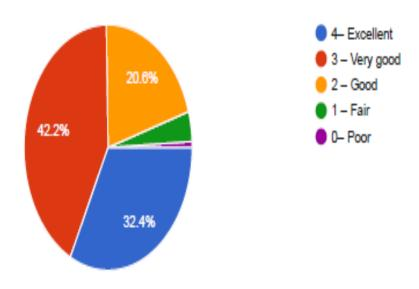


3. How well were the teachers able to communicate?

509 responses

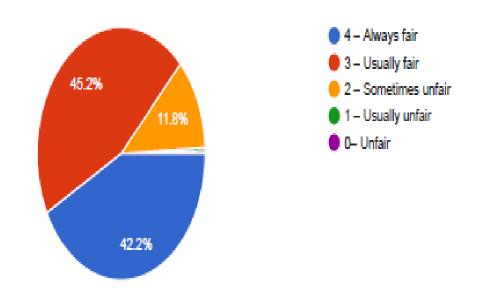


4. The teacher's approach to teaching can best be described as

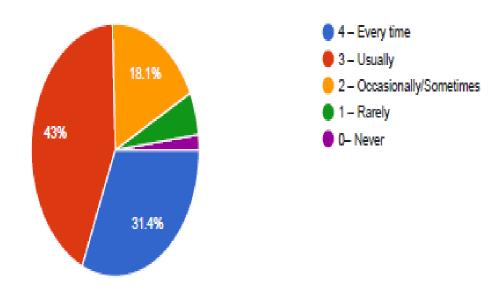


5. Fairness of the internal evaluation process by the teachers

509 responses



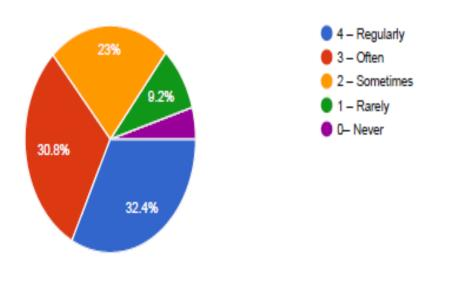
6. Was your performance in assignments discussed with you?



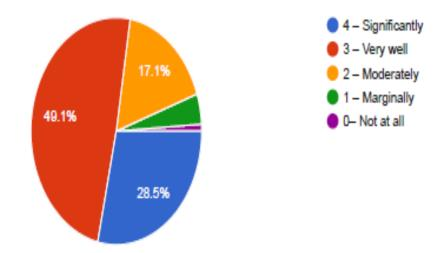
2020 - 21

The institute takes active interest in promoting internship, student exchange, field visit opportunities for students.

509 responses

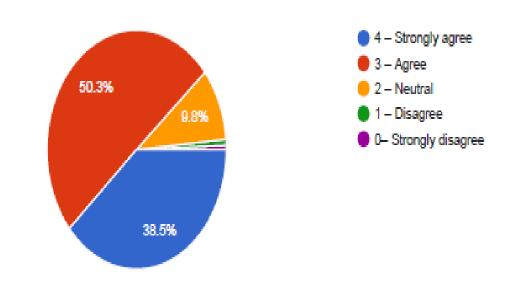


8. The teaching and mentoring process in your institution facilitates you in cognitive, social and emotional growth



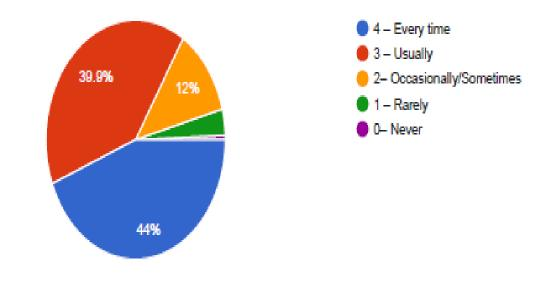
9. The institution provides multiple opportunities to learn and grow

509 responses



 Teachers inform you about your expected competencies, course outcomes and programme outcomes.

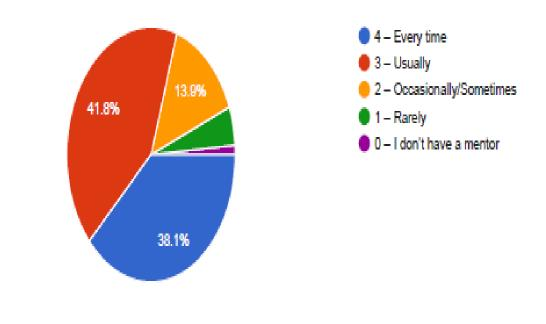
509 responses



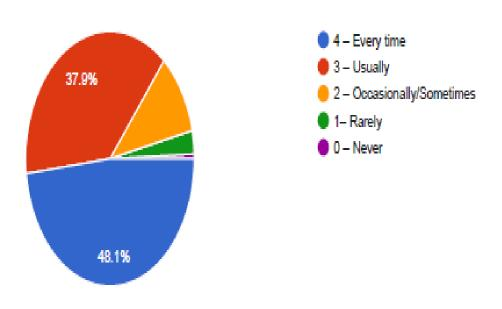
2020 - 21

11. Your mentor does a necessary follow-up with an assigned task to you

509 responses



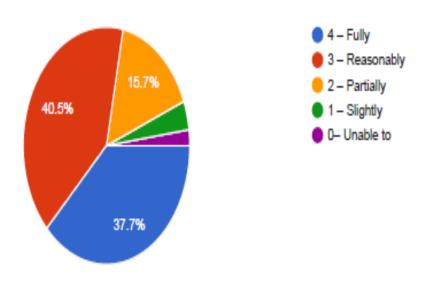
12. The teachers illustrate the concepts through examples and applications



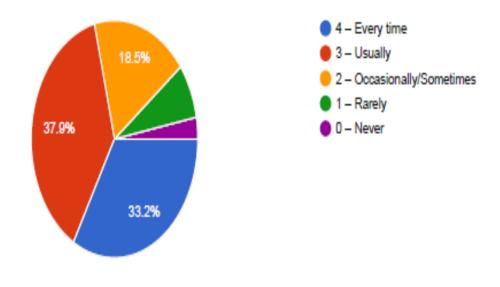
2020 - 21

13. The teachers identify your strengths and encourage you with providing right level of challenges

509 responses

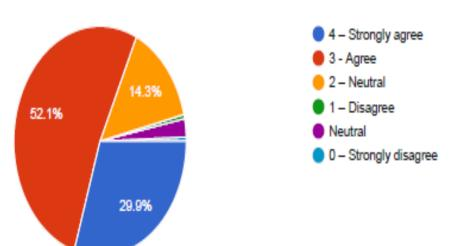


14. Teachers are able to identify your weaknesses and help you to overcome them

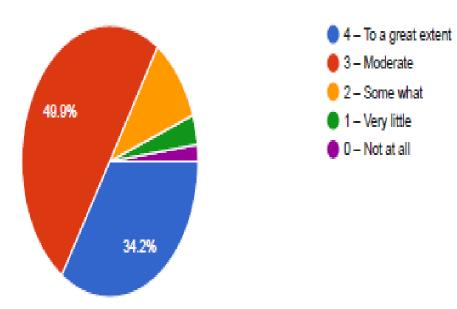


2020 - 21

15. The institution makes effort to engage students in the monitoring, review and continuous quality improvement of the teaching learning process

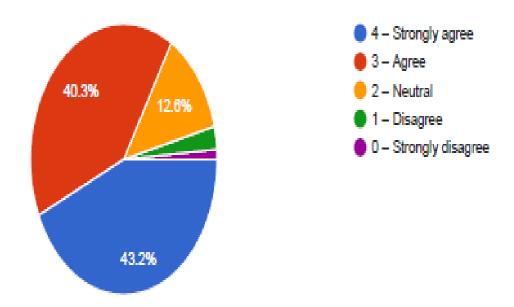


16. The institute/ teachers use student centric methods, such as experiential learning, participative learning and problem solving methodologies for enhancing learning experiences.

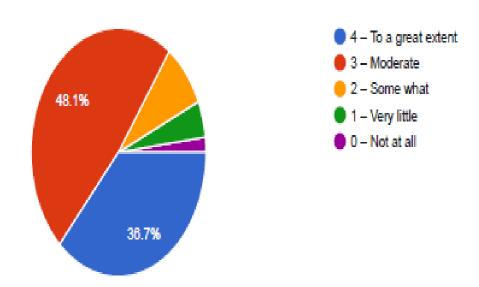


17. Teachers encourage you to participate in extracurricular activities

509 responses

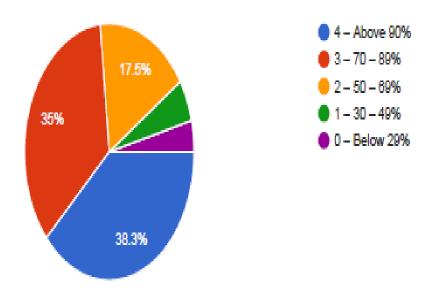


18. Efforts are made by the institute/ teachers to inculcate soft skills, life skills and employability skills to make you ready for the world of work.

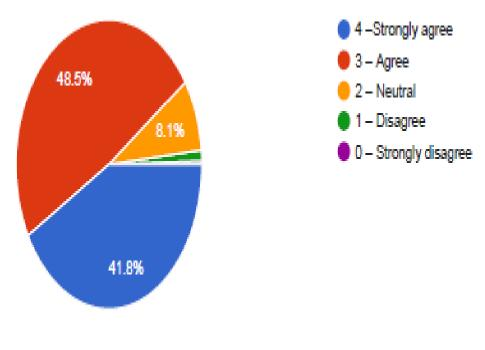


19. What percentage of teachers use ICT tools such as LCD projector, Multimedia, etc. while teaching.

509 responses



20. The overall quality of teaching-learning process in your institute is very good.



2020 - 21